Structo WALL SYSTEMS





FITS PERFECTLY WITH **PORTALS**

POSSIBLE TO USE DIFFERENT GLASS TYPES IN DIFFERENT WINDOWS

ALULINE-6

Maximum wall height:	2700 mm
Suitable glasses with a thickness:	6 - 6,76 mm





ALULINE-6_v2_24112022

TECHNICAL DESCRIPTION



ALULINE-6 is a full glass wall system made with aluminum profiles for glasses between 6 - 6,76mm.

The width of the perimeeter profile is 20mm and the height is 30mm. Horizontal dividing profile dimensions are 20x34mm. Vertical dividing profile dimensions are 49,6x34mm.

The standard surface finish of aluminum profiles is natural (silver) anodizing but it is also possible to order a painted surface according to the RAL colour catalogue.

Possible types of glass are tempered, laminated or tempered-laminated.

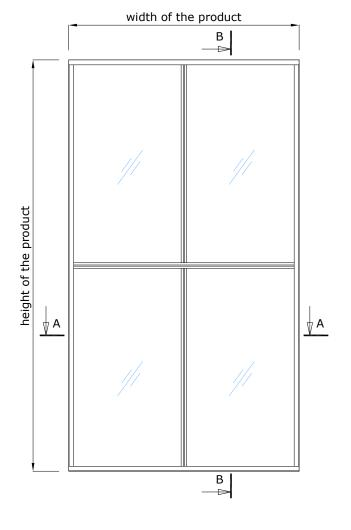
The surface of the glass can be bright, very bright, mass-tinted, background-painted or matte.

It's possible to use different glass types in different windows e.g. bottom row matte glass and top row bright glass.

A 5mm black circular cross-section EPDM top seal is used as the glass seal.

The structures adjacent to the product must be strong enough to allow profiles to be attached to them.

Maximum wall height:	2700 mm
Suitable glasses with a thickness:	6 - 6,76 mm



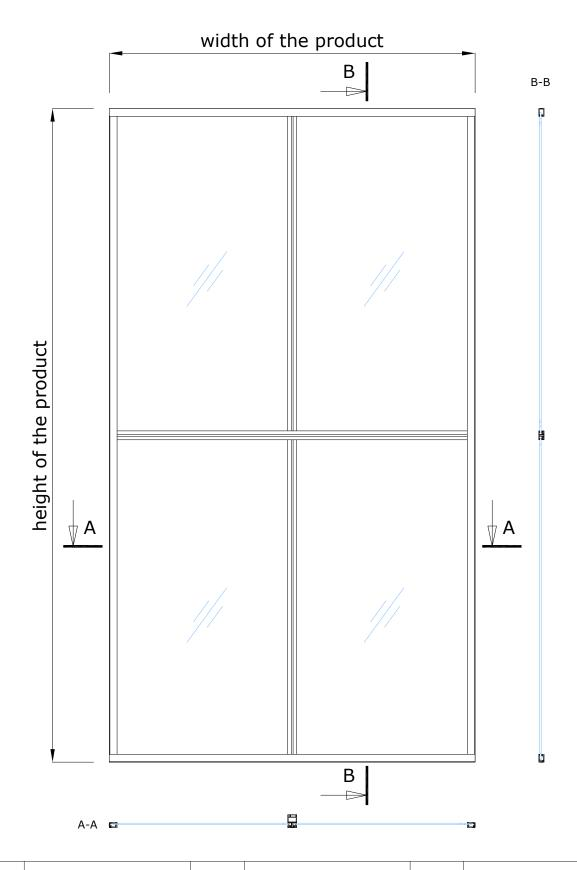






STANDARD SOLUTION

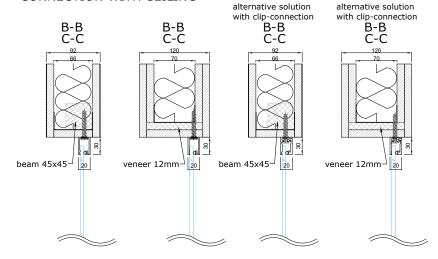




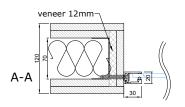
CONNECTION UNITS

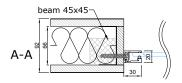


CONNECTION WITH CEILING

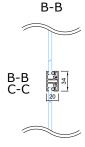


CONNECTION WITH WALL

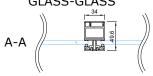




VERTICAL CONNECTION GLASS-GLASS



HORIZONTAL CONNECTION GLASS-GLASS



CONNECTION WITH FLOOR

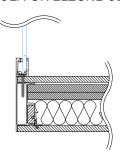


- seal, EPDM-50Dha_5mm_BLACK
- g glued connection
- | seal, FIX-SEAL/S 3x10mm, black
- AFTC double-sided tape, 2,5x5mm / 3x7mm / 3x10mm, colourless

CONNECTION UNITS WITH COMPATIBLE **PRODUCTS**



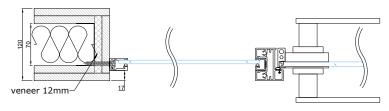
90° CONNECTION UNIT WITH PORTA-92A OR ELZONE-92A



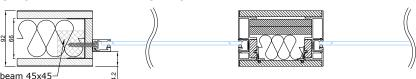
CONNECTION WITH PORTAL PORTA-92A



CONNECTION WITH PORTAL PORTA-53



CONNECTION WITH WALL ELZONE-92A







ALULINE-6_v2_24112022