Structo WALL SYSTEMS





CLASSICAL DESIGN

FACTORY ASSEMBLED MODULES

MODULE-S32

Maximum module height:	3000 mm
Maximum module width:	1500 mm
Suitable glasses with a thickness:	6 – 8,76 mm
Vertical profile dimensions (width x height)	40 x 32 mm





MODULE-S32_v1_30112020

MODULE - S32 | TECHNICAL DESCRIPTION



MODULE-S32 is an aluminum framed glass module for glasses between 6 - 8,76mm.

Vertical profile dimensions are 40 x 32mm.

Installation process is swift and simple due to factory assembled modules.

The standard surface finish of aluminum profiles is natural (silver) anodizing but it is also possible to order a painted surface according to the RAL colour catalogue.

Possible types of glass are tempered, laminated or tempered-laminated.

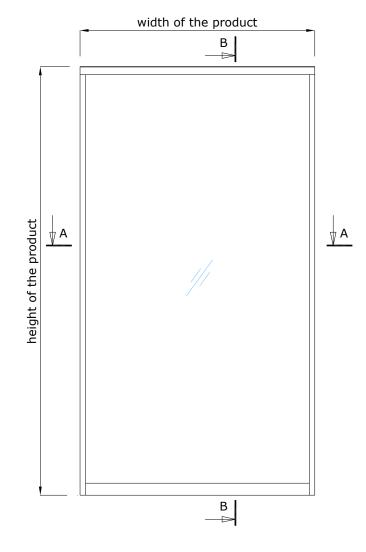
The surface of the glass can be bright, very bright, mass-tinted, background-painted or matte.

The standard floor profile height is 25mm, but it is also possible to choose a 70mm profile with the same width.

A transparent U-gasket is used as the glass seal. 44.2 laminated glass will be glued to the frame.

The structures adjacent to the product must be strong enough to allow profiles to be attached to them.

Maximum module height:	3000 mm
Maximum module width:	1500 mm
Suitable glasses with a thickness:	6 – 8,76 mm
Vertical profile dimensions (width x height)	40 x 32 mm



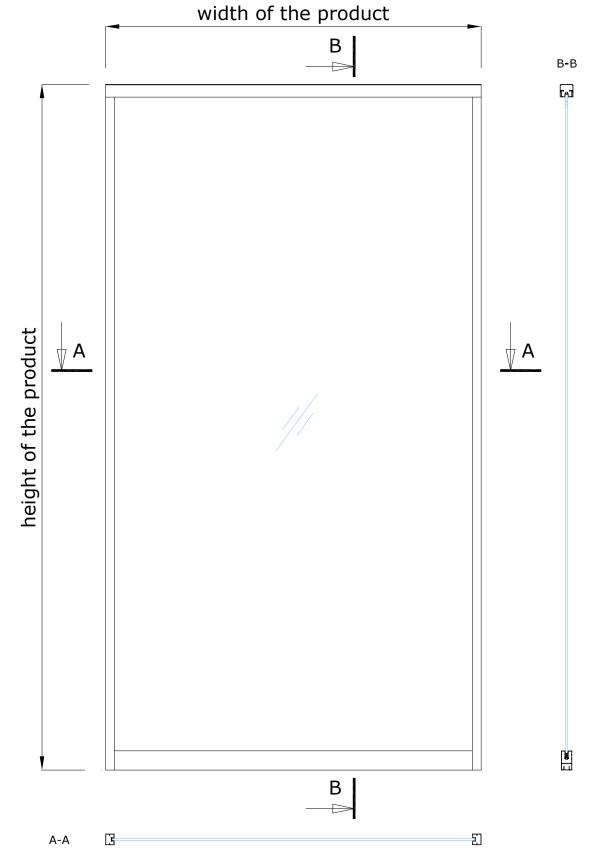






MODULE- S32 | STANDARD SOLUTION





MODULE- S32

CONNECTION UNITS



CONNECTION WITH CEILING

B-B

92

66

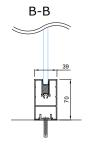
veneer 12mm

47.6

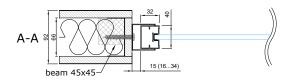
OPTIONAL MIDDLE CONNECTION WITH H-PROFILE FOR CONNECTING DIFFERENT MATERIALS



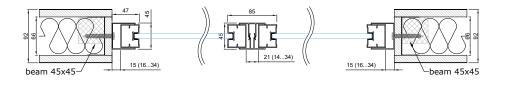
CONNECTION WITH FLOOR



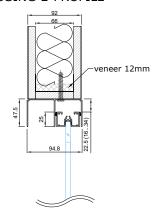
CONNECTION WITH WALL



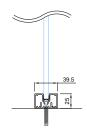
CONNECTION WITH ADJACENT MODULE



CONNECTION WITH CEILING USING E-PROFILE



CONNECTION WITH FLOOR WITH LOW FLOOR PROFILE



- seal, LU6, transparent

■ - draught brush

| - seal, FIX-SEAL/S 3x10mm, black

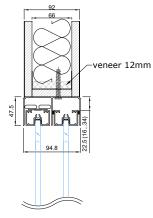


MODULE- S32

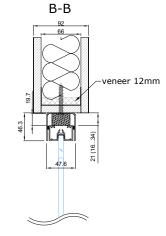
CONNECTION UNITS



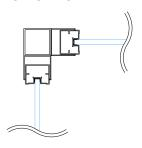
CEILING CONNECTION WITH FLOORSLIDE



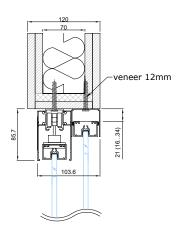
ALTERNATIVE MORE SOUNDPROOF CONNECTION WITH CEILING



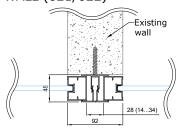
90 DEGREE CORNER CONNECTION WITH 45x45 PROFILE



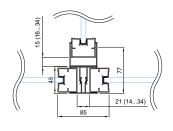
CEILING CONNECTION WITH TOPSLIDE



CONNECTION WITH EXISTING WALL (021/022)



T-CONNECTION



- _ seal, LU6, transparent
- - draught brush
- | seal, FIX-SEAL/S 3x10mm, black
- self expanding foam



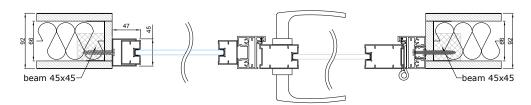




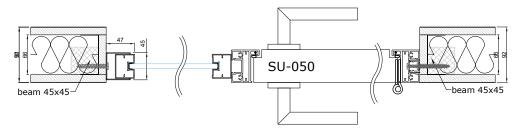
MODULE - S32 | CONNECTION UNITS WITH COMPATIBLE PRODUCTS



CONNECTION WITH PORTA-53S



CONNECTION WITH PORTA-53W



_ - seal, LU6, transparent

■ - draught brush

| - seal, FIX-SEAL/S 3x10mm, black





MODULE-S32_v1_30112020