Structo WALL SYSTEMS





SLEEK DOOR WITH ALUMINUM FRAME

FITS PERFECTLY WITH A FULL **GLASS WALL**

PORTA-53W

Maximum external dimensions of the product (width x height):

1090 x 2390 mm

Soundproofing:

 $Rw = 38 dB^*$ * see Technical Description for detailed information







PORTA-53W TECHNICAL DESCRIPTION



PORTA-53W is a portal system with wooden door and aluminum frame.

The letter "W" in the product name means a door frame without overlight and a wooden door panel.

The portal can be assembled with 3 different door panels:

- SU-040 is a door panel with a thickness of 40 mm.

- SU-005 is a door panel with a thickness of 41 mm.

- SU-050 is a door panel with a thickness of 53 mm.

Standard single-panel door frame widths are: M7 (690mm), M8 (790mm), M9 (890mm), M10 (990mm). The standard door frame height is M21 (2090mm). It is also possible to order paired doors, double doors, doors with glass openings and doors of special size.

Possible coatings for the door panel are:

- painted according to RAL, NCS or Tikkurila colour catalogues.

- covered with natural or technical veneer, which may be stained and varnished, varnished with tinted varnish or painted.

- laminated (the edges of the door panel are either veneered or painted).

The door frames are made of aluminum. The standard surface finish of aluminum profiles is natural (silver) anodizing but it is also possible to order a painted surface according to the RAL colour catalogue.

Maximum external dimensions of the door frame (width x height):	1090 x 2390 mm
Minimum solid door panel width:	250 mm
Minimum door panel width with a glass opening:	560 mm

 $\left|\right\rangle$

The thresholds are made of oak or aluminum. It is also possible to order an automatically descending seal.

The standard lock case is ASSA 565-50 and the counterpart ASSA 2864. It is also possible to order other lock cases and counterparts.

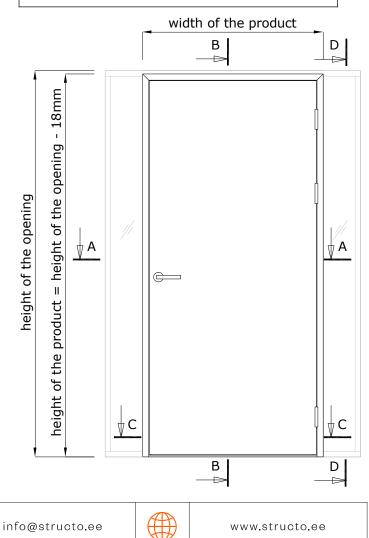
The standard solution uses Abloy 3248 hinges. Other hinges can also be used (incl. hidden hinges).

Openable side section ELZONE-92M or ELZONE-120M can be installed on one or both sides of PORTA-53W, which is ideal for connectors, switches, cabling, etc. Minimum width of the side section when installing electrical accessories is 140mm. More information about the stiles under the product "ELZONE-92M,, or "ELZONE-120M".

Soundproofing measured in laboratory (Rw):

Rw = 38 dB

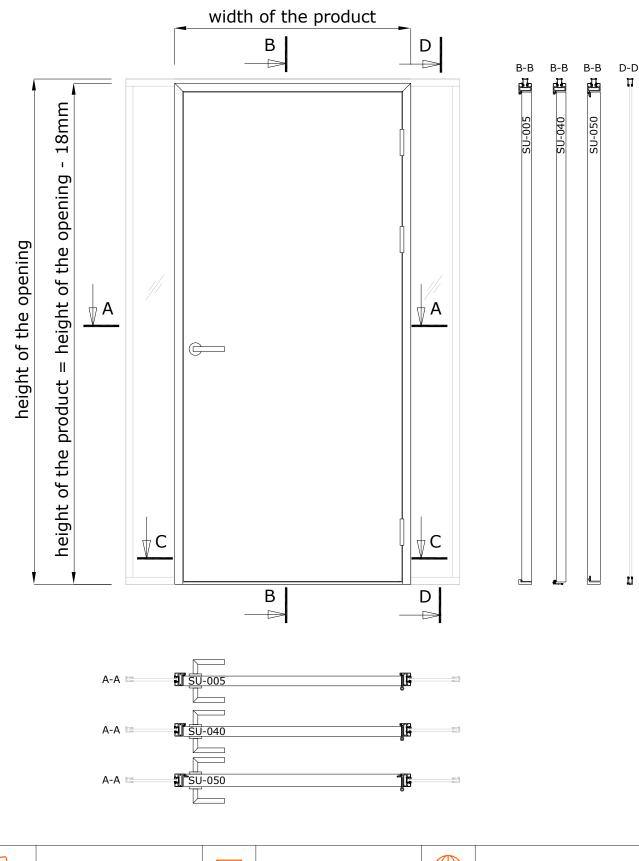
(with SU-040 door panel and aluminum threshold)



+372 666 5017



PORTA-53W WITH INWARDS OPENING DOOR PANEL





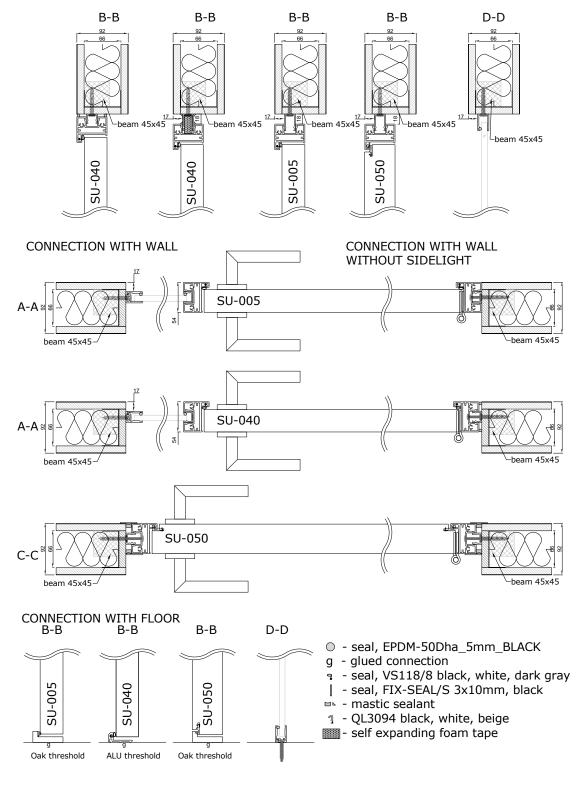




PORTA-53W CONNECTION UNITS

CONNECTION WITH CEILING

R



info@structo.ee

 \mathbb{N}

+372 666 5017

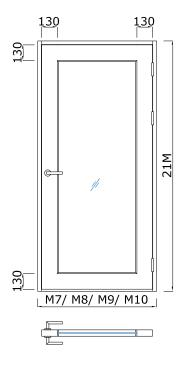
PORTA-53W_v8_20112023

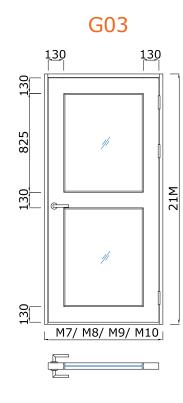
www.structo.ee

PORTA-53W DOOR PANELS WITH GLASS OPENINGS

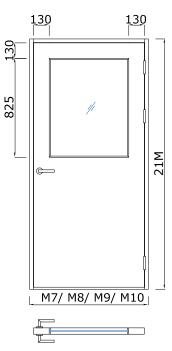


G01

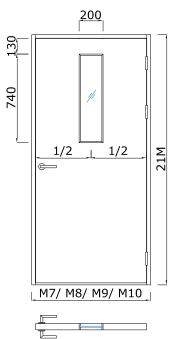


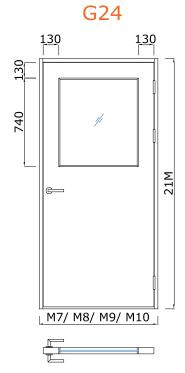


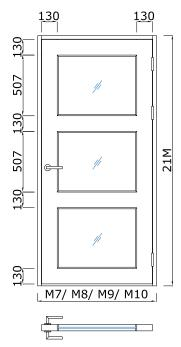
G21



G23







G30



 \bowtie