Structo WALL SYSTEMS





CLASSICAL DESIGN

FACTORY ASSEMBLED MODULES

MODULE-S32 SLIM

Maximum module height:	2500 mm
Maximum module width:	1000 mm
Suitable glasses with a thickness:	6 – 8,76 mm
Vertical profile dimensions (width x height)	39,5 x 25 mm





MODULE- S32 SLIM

TECHNICAL DESCRIPTION



MODULE-S32 SLIM is an aluminum framed glass module for glasses between 6 - 8,76mm.

Installation process is swift and simple due to factory assembled modules.

The width of the frame profile is 39,5mm and the height 25mm

The standard surface finish of aluminum profiles is natural (silver) anodizing but it is also possible to order a painted surface according to the RAL colour catalogue.

Possible types of glass are tempered, laminated or tempered-laminated.

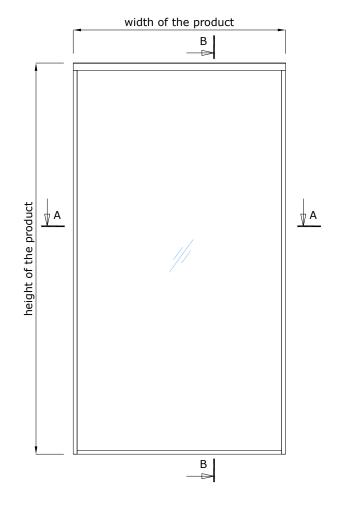
The surface of the glass can be bright, very bright, mass-tinted, background-painted or matte.

The standard floor profile height is 25mm, but it is also possible to choose a 70mm profile with the same width.

A transparent U-gasket is used as the glass seal. 44.2 laminated glass will be glued to the frame.

The structures adjacent to the product must be strong enough to allow profiles to be attached to them.

Maximum module height:	2500 mm
Maximum module width:	1000 mm
Suitable glasses with a thickness:	6 – 8,76 mm
Vertical profile dimensions (width x height)	39,5 x 25 mm



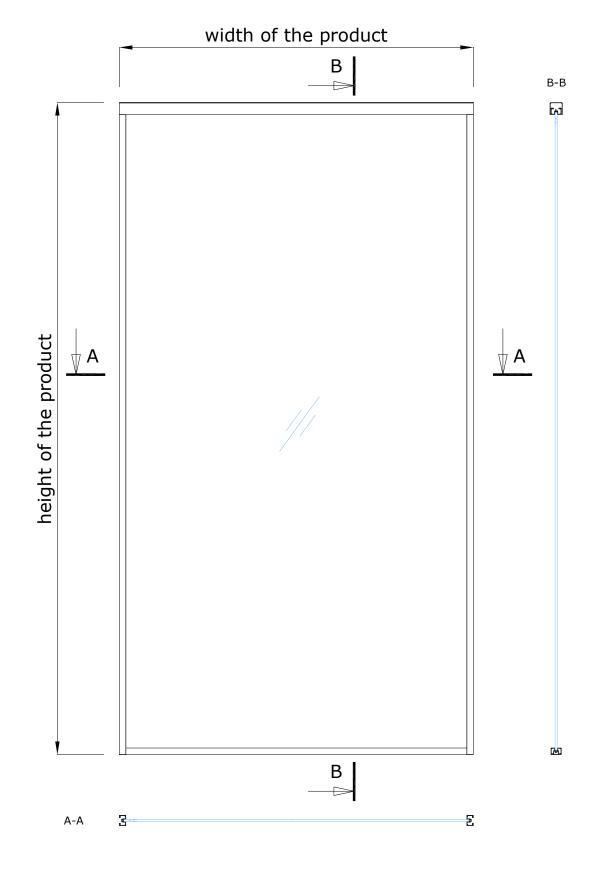






MODULE- S32 SLIM | STANDARD SOLUTION





MODULE- S32 SLIM

CONNECTION UNITS



CONNECTION WITH CEILING

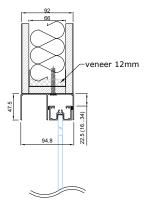
B-B

92
66

veneer 12mm

17.6

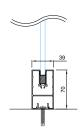
CONNECTION WITH CEILING USING E-PROFILE



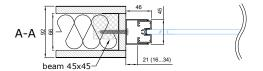
CONNECTION WITH FLOOR

B-B

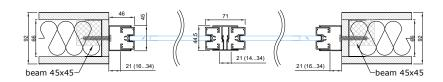
CONNECTION WITH FLOOR WITH HIGH FLOOR PROFILE



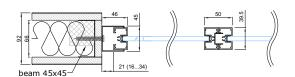
CONNECTION WITH WALL



CONNECTION WITH ADJACENT MODULE-S32 SLIM



ALTERNATIVE CONNECTION WITH ADJACENT MODULE-S32 SLIM

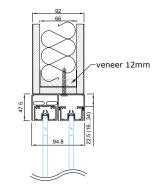


MODULE-S32 SLIM

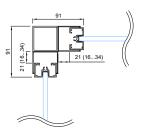
CONNECTION UNITS WITH COMPATIBLE PRODUCTS



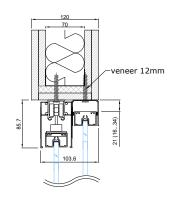
CEILING CONNECTION WITH FLOORSLIDE



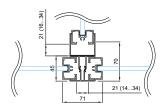
90 DEGREE CORNER CONNECTION WITH 45x45 PROFILE



CEILING CONNECTION WITH TOPSLIDE



T-CONNECTION



- seal, LU6, transparent

■ - draught brush





MODULE-S32 SLIM_v1_25112020